DESCRIPTION OF A *PHYLLORHYNCHUS* FROM CERRALVO ISLAND, GULF OF CALIFORNIA, MEXICO

Arnold L. Powers¹ and Benjamin H. Banta²

ABSTRACT.— Phyllorhynchus decurtatus porelli ssp. nov. is described from a single specimen from Cerralvo Island, Gulf of California, Mexico, and is regarded as different from P. d. decuratus on the basis of an increased number of dorsal blotches (41 as compared to 18-33) and an increased number of supralabials (7 as compared to 6), combined with geographical isolation and the high degree of endemism found in other reptiles on Cerralvo Island.

Among the herpetological specimens secured from Cerralvo Island, Gulf of California, Mexico, in January 1973 is an example of *Phyllorhynchus decurtatus* (Cope). It constitutes the first record of this species for Cerralvo Island. The specimen resembles a specimen of *P. decurtatus* (spsnH 44682) reported by Soulé and Sloan (1966) from San José Island, located approximately 90 kilometers to the northwest (Fig. 1). When compared with the published meristic and morphological data provided by Klauber (1940) and Smith and Langebartel (1951), a number of distinctive features were found (Table 1). These data combined with the geographical isolation from the most similar populations on the Baja California peninsula and the high degree of endemism found in other reptiles occurring on Cerralvo Island merit the recognition of a distinct geographic race.

TABLE 1. Summary of selected morphometric and meristic characteristics of nominal forms of *Phyllorhynchus* adapted from Klauber (1935, 1940); Soulè and Sloan (1966); Savage and Cliff (1954); Smith and Langebartel (1951).

Species	Ventrals	Sub- caudals	Supra- labials	Dorsal blotches
decurtatus	157-167	33-36	6	18-33
decurtatus*	153	33	6	28
porelli	160	33	7	41
arenicola	164	39	6	30-32
norrisi	151-156	31-34	6	28-48
perkinsi	168-182	32-41	6	26-57

*from San José Island

Phyllorhynchus decurtatus porelli, ssp. nov.

HOLOTYPE.— Subadult male; Natural History Society of Maryland number R1800 NHSM collected by Ismael Avilés from southwest Cerralvo Island, Gulf of California, 15 January 1973.

DIAGNOSIS.— A new geographic race of *Phyllorhynchus decurtatus* closely related to peninsula populations of *P. decurtatus* in

¹Department of Environmental, Population, and Organismic Biology, University of Colorado, Boulder, Colorado 80302. ²Department of Biology, United States International University, San Diego, California 92131.

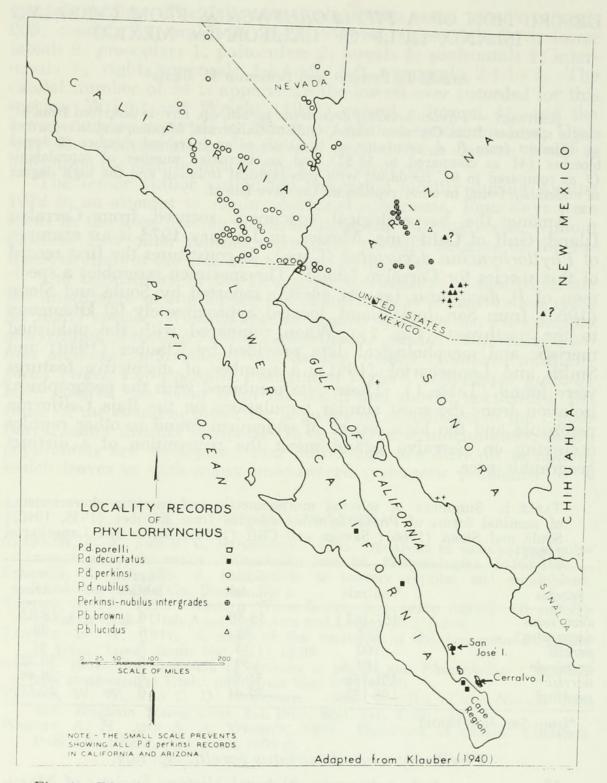


Fig. 1. Distribution of the genus Phyllorhyncus.

having an increased number of dorsal blotches (41 as compared to 18-33) and an increased number of supralabials (7 as compared to 6, Table 1).

DESCRIPTION.— Rostral large, truncate in dorsal profile, edges protruding and striated; internasals triangular, separated by rostral, in contact with upper loreal and both sections of nasal. Body moderately stout, slightly flattened below but cylindrical. Tail relatively




Fig. 2. Head of *P. d. porelli*, dorsal (a), ventral (b), and anterior (c) views. Fig. 3. Head views of *P. d. porelli* from Cerralvo Island (top) and *P. d.* decurtatus from San José Island (bottom).

short, decreasing rapidly in girth posteriorly. Head only slightly distinct from body, short with a blunt snout; not as broad at trunk as at mid-body. Scale rows 21-19-16; apical scale pits single; ventrals 160; anal single; subcaudals 33, all paired. The primary dorsal pattern is a series of 41 irregular brown blotches with a cream-white

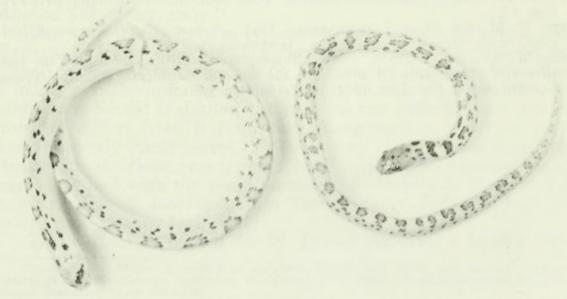


Fig. 4. Dorsal views of *P. d. decurtatus* from San José Island and *P. d. porelli* from Cerralvo Island.

background. On the sides are auxiliary series of spots, irregular in form (Figs. 1-3).

REMARKS.— Geographically, porelli is most closely related to decurtatus, which occurs on the adjacent Cape Region to midcentral Baja California. A relationship of porelli, as with the San José specimen of *decurtatus*, can also be deduced with the western Mexico mainland norrisi, found approximately 500 kilometers northward across the Gulf of California in Sonora. The Monserrate Island species arenicola, can also be readily related to porelli based on comparable ventral counts. A better appraisal of the systematic status of this insular form can be obtained only if and when additional material becomes available for study.

ACKNOWLEDGMENTS

The expedition was partially sponsored by the Natural History Society of Maryland, Inc., through the generosities of Mr. Herbert S. Harris, Jr., and Dr. Robert S. Simmons. Mr. Clark R. Mahrdt, San Diego Society of Natural History (SDSNH) provided access to the society's extensive collections. Dr. Hobart M. Smith, EPO Biology Department, University of Colorado, provided editorial suggestions. Photographs were provided by Mr. Roy Porello, for whom the new race is named in appreciation of his many photographic contributions to the authors.

LITERATURE CITED

KLAUBER, L. M. 1940. Two new subspecies of Phyllorhynchus, the leaf-nosed snake, with notes on the genus. Trans. San Diego Soc. Nat. Hist. 9 (20):

195-214, plates 8, map.
——. 1935. *Phyllorhynchus*, the leaf-nosed snake. Bull. Zool. Soc. San Diego 12:4-31, figs. 1-4, map.
SAVAGE, J. M., AND F. S. CLIFF. 1954. A new snake, *Phyllorhynchus arenicola* from the Gulf of California, Mexico. Proc. Biol. Soc. Washington 67:69-76, figs. 1-2.

SMITH, H. M., AND D. A. LANGEBARTEL. 1951. A new geographic race of leaf-nosed snake from Sonora, Mexico. Herpetologica 7(4):181-184.
SOULÉ, M., AND A. J. SLOAN. 1966. Biogeography and distribution of the rep-tiles and amphibians on islands in the Gulf of California, Mexico. Trans. San Diego Soc. Nat. Hist. 14(11):137-156, figs. 1-4.



Biodiversity Heritage Library

1974. "Description of a Phyllorhynchus from Cerralvo Island, Gulf of California, Mexico." *The Great Basin naturalist* 34, 241–244. <u>https://doi.org/10.5962/bhl.part.15520</u>.

View This Item Online: https://doi.org/10.5962/bhl.part.15520 Permalink: https://www.biodiversitylibrary.org/partpdf/15520

Holding Institution Harvard University, Museum of Comparative Zoology, Ernst Mayr Library

Sponsored by Harvard University, Museum of Comparative Zoology, Ernst Mayr Library

Copyright & Reuse Copyright Status: In copyright. Digitized with the permission of the rights holder. Rights Holder: Brigham Young University License: <u>http://creativecommons.org/licenses/by-nc-sa/3.0/</u> Rights: <u>https://biodiversitylibrary.org/permissions</u>

This document was created from content at the **Biodiversity Heritage Library**, the world's largest open access digital library for biodiversity literature and archives. Visit BHL at https://www.biodiversitylibrary.org.