# FIRE ANT MYRMECOPHILES: FLIGHT PERIODS OF MYRMECAPHODIUS EXCAVATICOLLIS (BLANCHARD) AND EUPARIA CASTANEA SERVILLE (COLEOPTERA: SCARABAEIDAE)<sup>1</sup>

DANIEL P. WOJCIK<sup>2.3</sup>, W. A. BANKS<sup>2</sup>, AND D. H. HABECK<sup>3.4</sup>

#### ABSTRACT

Flight periods of Myrmecaphodius excavaticollis (Blanchard) and Euparia castanea Serville in Florida were determined by using blacklight traps. E. castanea was collected from February through October, but the main flight period extended from May through September. The peak flight period of M. excavaticollis occurred in June and July with almost continuous flights from May until October, and additional flights occurred in warm periods during the winter. No correlation was found between flight periods, air or soil temperatures, or rainfall. Also, no correlation was apparent between beetle flights and the mating flights of the host ants.

Light traps are most often used to obtain insect specimens and to establish distribution records, but they are also useful for determining flight periods of insects. When a light trap is used for this purpose, it must be operated consistently over extended periods of time at the same location. Studies of this kind have been conducted with at least 10 species of Scarabaeidae (Frost 1966a, Gruner 1973, 1975, Wensler 1971).

Some myrmecophiles are flightless and therefore not taken in light traps, but others have been collected almost exclusively from lights or light traps (e.g., Paussidae, LeMasne 1961; Euparixia spp., Woodruff and Cartwright 1967; Rhyparus spp., Cartwright and Woodruff 1969). In the extensive survey of Florida scarabs by Woodruff (1973), 94.6% of the Myrmecaphodius excavaticollis (Blanchard) and 35.1% of the Euparia castanea Serville were collected at lights or with blacklight traps. Frost (1964, 1966b, 1969, 1975) did not list E. castanea from black light collections at the Archbold Biological Station, Highlands Co., Florida, although he did record its primary host, Solenopsis geminata F. (Frost 1964). Solenopsis invicta Buren, the main introduced host of the introduced M. excavaticollis, did not occur in Highlands Co. (USDA 1967) when Frost operated his light traps (1958-63).

As part of a larger study of the biology of myrmecophiles of fire ants (Solenopsis spp.) we report here on the flight periods of the beetles as determined by light trap collections.

<sup>&#</sup>x27;This study was part of a Ph.D. Dissertation by the senior author submitted to the University of Florida, Gainesville, FL. Fla. Agr. Exp. Sta. J. Series 6148.

<sup>&</sup>lt;sup>2</sup>USDA, ARS, Insects Affecting Man Laboratory, Gainesville, FL 32604.

<sup>&</sup>lt;sup>3</sup>Research Associates, Florida State Collection of Arthropods, Fla. Dept. Agric. and Consum. Serv., Div. Plant Ind., P.O. Box 1269, Gainesville, FL 32602.

<sup>&</sup>lt;sup>4</sup>Department of Entomology and Nematology, University of Florida, Gainesville, FL 32611.

#### MATERIALS AND METHODS

The flight periods of *M. excavaticollis* and *E. castanea* were studied in Alachua Co., Florida, with a blacklight trap with 4 15-watt bulbs on open farmland ca. 100 yd west of US 441 on the bluff overlooking the southern edge of Paynes Prairie. The trap was operated from at least 1 hr before sunset to at least 1 hr after sunrise from 1 November 1972 to 31 October 1973 and usually was emptied daily. Two samples, Tuesday and Thursday, were checked each week and all *M. excavaticollis* and *E. castanea* found were removed and counted. The *M. excavaticollis* were sexed by using the shape of the terminal spine on the front tibia (Wojcik and Woodruff unpubl.); the *E. castanea* were not sexed since no external sex characters are known. (When large numbers of *M. excavaticollis* were found, additional samples were also checked during that week.) Data were standardized weekly as no. of beetles/no. of samples checked.

In addition, specimens from Monticello, Jefferson Co., and Tall Timbers Research Station, Leon Co., Florida [specimens from the Florida State Collection of Arthropods (F.S.C.A.), Div. of Plant Industry, Fla. Dept. Agric. and Consumer Services] were obtained from light trap samples sorted for *M. excavaticollis* and *E. castanea*. In these areas samples were available from July 1968 (Monticello) and August 1968 (Tall Timbers) to October 1969. Only data from complete samples were used, and the data were standardized as for the Gainesville data. Because of the paucity of *E. castanea* specimens from these 3 locations, all available light trap records (specimens from the F.S.C.A.) were combined to determine the flight periods of this species.

#### RESULTS AND DISCUSSION

Only 1 E. castanea was collected in the Gainesville light trap (7 & 8-IX-73) and only 1 at Tall Timbers (11-VI-69). Six specimens were taken at Monticello (20-VII-68, 20-VIII-68, 5-VII-69, 10-VII-69, and 2 specimens 17-VIII-68). Woodruff (1973) reported the collection of E. castanea in light traps in the Gainesville area every month from March through September. We found that the seasonal flight period of specimens collected during this study and from all other Florida light trap collection sites, extended from February through October (Fig. 1). It was therefore curious that Frost (1964) did not collect E. castanea since he operated blacklight traps from November through April and this species has been collected in light traps during several of these months from various other locations in southern Florida (Fig. 1). Although this species is attracted to light traps, it was not collected in such large numbers as M. excavaticollis in the collections we examined. A reason for the low collection numbers is that the Monticello and Tall Timbers areas are heavily infested with S. invicta and only sporadically infested with S. geminata. The only ant nests that E. castanea has been collected from are nests of S. geminata and S. xyloni McCook (Wojcik et al. 1977). Moreover, this beetle did not survive in laboratory colonies of S. invicta (Wojcik and Woodruff unpubl.). This suggests that E. castanea will become less common as S. invicta spreads because S. invicta eliminates or reduces the populations of S. geminata and S. xyloni (Whitcomb et al. 1972, Roe 1973, Naves 1974).

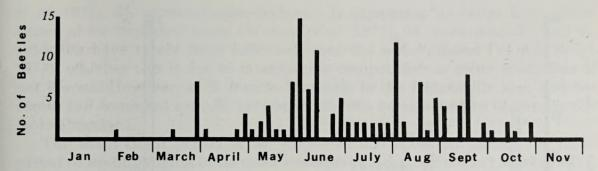


Fig. 1. Summary of all available light trap collections of *E. castanea* in 5-day intervals. Includes collections from all Florida locations, published (Woodruff 1973) and unpublished (Wojcik unpubl.).

The collection data for both sexes of *M. excavaticollis* from Gainesville, Monticello, and Tall Timbers are shown in Fig. 2, 3, and 4, respectively. Large variations in daily collections occurred at each location; maximums of 13, 104, and 85 specimens were taken at Gainesville, Monticello, and Tall Timbers, respectively.

The main flight period of *M. excavaticollis* was from mid-June to mid-July (Fig. 2, 3, 4), although some beetles flew from May until the beginning of October, with additional flights whenever conditions were suitable. The collection data did not correlate with abiotic factors: air temperature, 4-and 8-inch soil temperatures (maximum and minimum for each), and daily rainfall (data from U.S. Dept. Comm. 1968, 1969, 1972, 1973).

During the time the light trap was operated in Gainesville, the infestation of S. invicta was light in Alachua Co., and this ant was not known to occur within 5 miles of the light trap. The M. excavaticallis population sampled was probably associated with the S. geminata population present in the area. M. excavaticallis has been collected from the nests of both imported species of fire ants, S. invicta and S. richteri Forel, and from the nests of two species of native fire ants, S. geminata and S. xyloni (Wojcik

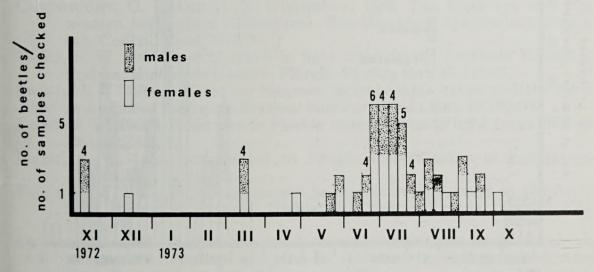


Fig. 2. M. excavaticollis collected from a blacklight trap in Gainesville, Florida, in weekly intervals. Two daily samples included in weekly summation except as indicated by numbers above column.

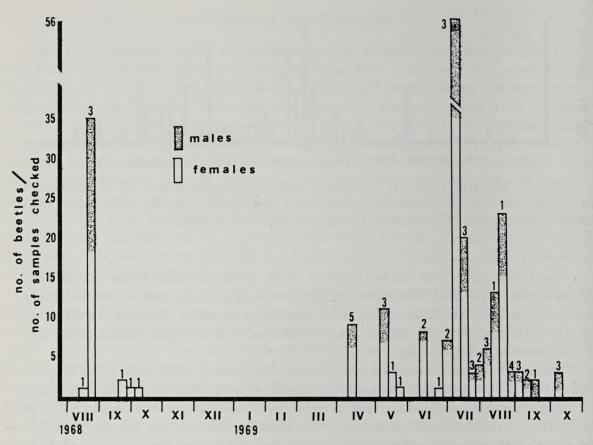


Fig. 3. M. excavaticollis collected from blacklight traps in Monticello, Florida in weekly intervals. Numbers above columns indicate number of daily samples included in summation.

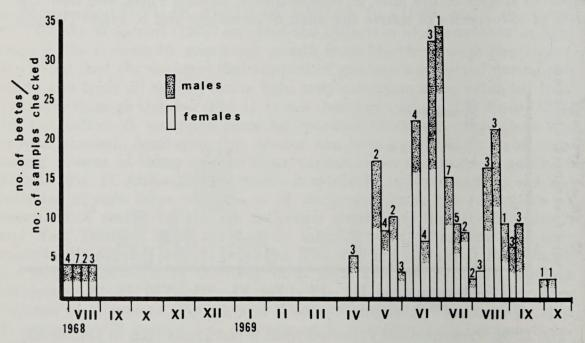


Fig. 4. M. excavaticollis collected from blacklight traps in Tall Timbers Research Station, Florida, in weekly intervals. Numbers above columns indicate number of daily samples included in summation.

et al. 1977). M. excavaticollis evidently is expanding its range faster than either of its imported hosts (Wojcik et al. 1977). M. excavaticollis and E. castanea have rarely been collected from the same mound (Wojcik et al. 1977); whether this is due to interspecific competition or other conditions is not known. However, as S. invicta increases in the Gainesville area and becomes the dominant ant, M. excavaticollis can be expected to become much more abundant.

The main flight period of *M. excavaticollis* occurred during the main period of mating flights of its most widespread host, *S. invicta* (Markin *et al.* 1971, Morrill 1974). However, there is no evidence that the 2 flights are directly related. Also, though newly mated queens of *S. invicta* lay eggs and intensely care for their first batches of brood (Markin *et al.* 1972), there are no reports associating *M. excavaticollis* and small, young colonies of *S. invicta*. The only report of an association between *M. excavaticollis* and newly mated queens is a collection (from under a small stone) of a *M. excavaticollis* near a newly mated *S. invicta* queen (Georgia: Tift Co., Tifton, 28-VII-70, W. A. Banks). *M. excavaticollis* feeds on larvae and pupae of its hosts (Wojcik 1975), which are not available in large quantities in new colonies.

## ACKNOWLEDGEMENTS

We thank D. M. Hicks and J. K. Plumley of the Insects Affecting Man and Animals Research Laboratory for their aid in tending the light trap. Mr. J. Price deserves special thanks for permission to operate the light trap on his property. We also thank Dr. R. E. Woodruff, Florida Department of Agriculture and Consumer Services, Division of Plant Industry, Gainesville, Florida, for making available specimens from the Florida State Collection of Arthropods.

# LITERATURE CITED

CARTWRIGHT, O. L. AND R. E. WOODRUFF. 1969. Ten *Rhyparus* from the western hemisphere (Coleoptera: Scarabaeidae: Aphodiinae). Smithson. Contrib. Zool. 21:1-20.

FROST, S. W. 1964. Insects taken in light traps at the Archbold Biological Station, Highlands County, Florida. Florida Ent. 47:129-61.

FROST, S. W. 1966a. Notes on common Scarabaeidae taken in light traps at Archbold Biological Station, Florida. Florida Ent. 49:189-94.

FROST, S. W. 1966b. Additions to Florida insects taken in light traps. Florida Ent. 49:243-51.

FROST, S. W. 1969. Supplement to Florida insects taken in light traps. Florida Ent. 52:91-101.

FROST, S. W. 1975. Third supplement to insects in light traps at the Archbold Biological Station, Highlands County, Florida. Florida Ent. 58:35-42.

GRUNER, L. 1973. Recherches sur le comportement, au cours de sa vie imaginale de *Phyllophaga pleei* Bl. (Coleoptera: Scarabaeidae). Ann. Zool.-Ecol. Anim. 5:385-424.

GRUNER, L. 1975. Etude de L'activité des adults de divers Scarabaeides antillais au moyen de piegeages lumineaux et chimiques. Ann. Zool.-Ecol. Anim. 7:399-423.

LEMASNE, G. 1961. Recherches sur la biologie des animaux myrmecophiles. IV. Observations sur le comportement de *Paussus favieri* Farm., Hote de la fourmi *Pheidole pallidula* Nyl. Ann. Fac. Sci. Marseille 31:111-30.

MARKIN, G. P., H. L. COLLINS, AND J. H. DILLIER. 1972. Colony founding by queens of the red imported fire ant, Solenopsis invicta. Ann.

Ent. Soc. Am. 65:1053-8.

Markin, G. P., J. H. Dillier, S. O. Hill, M. S. Blum, and H. R. Hermann. 1971. Nuptial flight and flight ranges of the imported fire ant, Solenopsis saevissima richteri (Hymenoptera: Formicidae). J. Georgia Ent. Soc. 6:145-56.

MORRILL, W. L. 1974. Production and flight of alate red imported fire ants.

Environ. Ent. 3:265-71.

NAVES, M. A. 1974. Ecological manipulation affecting ant populations (Hymenoptera: Formicidae). M.S. Thesis, Univ. of Florida, Gainesville, FL. 77 p.

ROE, R. A., III. 1973. A biological study of *Solenopsis invicta* Buren, the red imported fire ant, in Arkansas with notes on related species. M.S.

Thesis, Univ. of Arkansas, Fayetteville, AR. 135 p.

USDA, Plant Pest Control. 1967. Imported fire ant, Solenopsis saevis-

sima richteri. Coop. Econ. Insect Rep. 17:897.

U.S. DEPT. COMMERCE, NATIONAL OCEANIC AND ATMOSPHERIC ADMINISTRA-TION. 1968, 1969, 1972, 1973 Climatological Data, Florida. Vol. 72, 73, 76, 77.

Wensler, R. J. 1971. Biology and rearing of the scarabaeid, Sericesthis

geminata (Coleoptera). J. Australian Ent. Soc. 10:285-9.

WHITCOMB, W. H., H. A. DENMARK, A. P. BHATKAR, AND G. L. GREENE. 1972. Preliminary studies on the ants of Florida soybean fields. Florida Ent. 55:129-42.

WOJCIK, D. P. 1975. Biology of Myrmecaphodius excavaticollis (Blanchard) and Euparia castanea Serville (Coleoptera: Scarabaeidae) and their relationships to Solenopsis spp. (Hymenoptera: Formicidae). Ph.D. Dissert., Univ. of Florida, Gainesville, FL. 74 p. Dissert. Abstr. Int. B, 36:5962.

WOJCIK, D. P., W. A. BANKS, D. M. HICKS, AND J. W. SUMMERLIN. 1977. Fire ant myrmecophiles: New hosts and distribution of *Myrmecophodius excavaticollis* (Blanchard) and *Euparia castanea* Serville (Col-

eoptera: Scarabaeidae). Coleopt. Bull. 31:329-334.

Woodruff, R. E. 1973. The scarab beetles of Florida (Coleoptera: Scarabaeidae). Part I. The Laparostici (Subfamilies: Scarabaeinae, Aphodiinae, Hyborosinae, Ochodaeinae, Geotrupinae, Acanthocerinae). Florida Dept. Agric., Div. Plant Ind., Arthropods of Florida and Neighboring Land Areas. 8. 220 p.

Woodruff, R. E. and O. L. Cartwright. 1967. A review of the genus Euparixia with descriptions of a new species from nests of leaf-cutting ants in Louisiana (Coleoptera: Scarabaeidae). Proc. U.S. Nat. Mus.

123(3616):1-21.



Wojcik, Daniel P., Banks, W. A., and Habeck, Dale H. 1978. "Fire Ant Myrmecophiles: Flight Periods of Myrmecaphodius excavaticollis (Blanchard) and Euparia castanea Serville (Coleoptera: Scarabaeidae)." *The Coleopterists' Bulletin* 32(1), 59–64.

View This Item Online: <a href="https://www.biodiversitylibrary.org/item/271426">https://www.biodiversitylibrary.org/item/271426</a>

Permalink: <a href="https://www.biodiversitylibrary.org/partpdf/371822">https://www.biodiversitylibrary.org/partpdf/371822</a>

## **Holding Institution**

University Library, University of Illinois Urbana Champaign

## Sponsored by

University of Illinois Urbana-Champaign

## **Copyright & Reuse**

Copyright Status: In copyright. Digititized with permission of the rights holder.

Rights Holder: The Coleopterists Society

License: <a href="http://creativecommons.org/licenses/by-nc-sa/4.0/">http://creativecommons.org/licenses/by-nc-sa/4.0/</a><br/>Rights: <a href="https://www.biodiversitylibrary.org/permissions/">https://www.biodiversitylibrary.org/permissions/</a>

This document was created from content at the **Biodiversity Heritage Library**, the world's largest open access digital library for biodiversity literature and archives. Visit BHL at https://www.biodiversitylibrary.org.